# icof

The role of the ICBF/AHI database in helping provide better supports for vets & farmers.

#### Andrew Cromie (ICBF), Natascha Meunier & David Graham (AHI).




An Roinn Talmhaíochta, Bia agus Mara Department of Agriculture, Food and the Marine





# The ICBF/AHI Database.



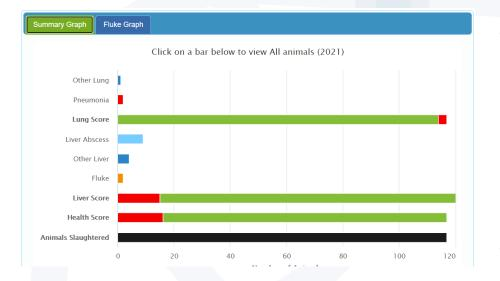
ICBF's Approach => Working with partners to build data flows, that will;
 (i) support our core objective (i.e., genetic gain), and in doing so, (ii) help support their service needs, e.g., AHI, vets etc.

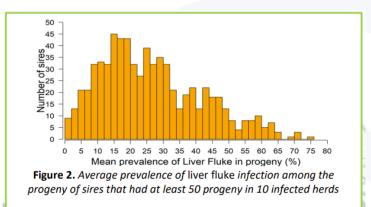


## Working with partners to meet our shared objectives.



Figure 1. Liver diagnosed with liver fluke at slaughter (Source: AHI)





ahi





Liver-fluke => a great example of working together to meet our shared objective.

 Can we build on this for the future, e.g., other traits?

Can we create win:win's for other services?

# Vets; "A better work-life balance"?

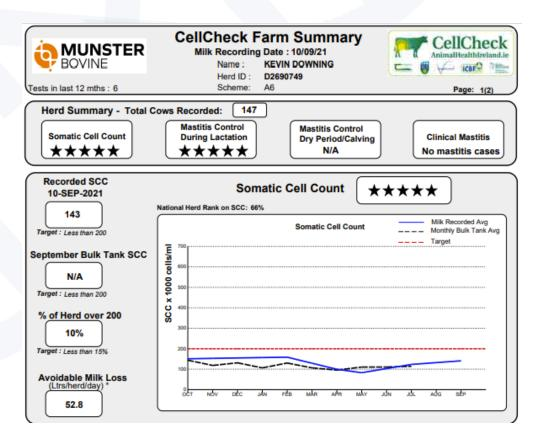
#### Vet shortage: a new model of practice is needed – Veterinary Ireland president



August 21, 2021 7:00 am

Bernie Commins





 "Win:win" => Helping the transition from "call-out work" to more "planning/advising" through use of ICBF/AHI database services.



# Objective of Todays Talk; How can we better use the ICBF/AHI database in provision of services to farmers.

Click on an image below to visit the relevant programme page



- Setting the scene; what level of engagement are we seeing?
- Accessing the ICBF/AHI website for services, with a focus on specific programs.



### Level of Engagement with ICBF/AHI database services.

Number of vet practices 768
Registered on ICBF/AHI system 609 (79%)
Registered vet users 978
Farmers client's on ICBF/AHI system 9,845 (~15%)

- At a "high level", numbers are positive (~15% of farmers "signed up" as vet clients).
- Opportunity to grow further in the future.

ahi Animal Health

# Level of Engagement; More detail

T1. Summary of level of veterinary engagement with ICBF/AHI digital services.							
Level of engagement	Vet practices	<b>Registered users</b>	Farmer clients	Total engagements			
ALL Herds	608	978	9,845	19,727			
- Very high (>100)	43	187	3,022	14,961			
- High (50-100)	32	61	900	2,385			
- Average (20-50)	42	85	1,284	1,296			
- Low (10-20)	50	82	1,151	759			
- Very low (1-10)	82	121	1,473	326			
- Zero	359	442	2,015	0			

- Some practices are clearly finding a "new way of working".
  - 70 clients registered for digital services & 5 engagements/farm/year.

ahi

• Is something that you would be interested in for your practice?

# Getting Started; Most popular reports & profiles.

T1. Top 3 Reports Accessed		
Report	Counts	%
Cell Check Report	2917	51%
Milk Recording Farm SCC Report	593	10%
Co-Op Performance Report	528	9%
Others (34 "other" reports, e.g., EBI etc)	1710	30%
Total	5748	100%

T2. Top 3 profiles accessed.		
Profile name	Counts	%
Basic Herd	2688	38%
Fertility	1517	22%
Milk Recording SCC	1322	19%
Others (14 others, e.g., breeding chart)	1475	21%
Total	7002	100%

- Is something that you would be interested in for your practice?
- Today is about helping set your practice onto that new pathway.

