

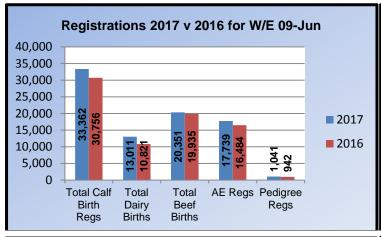



ICBF Weekly Update 9th June 2017

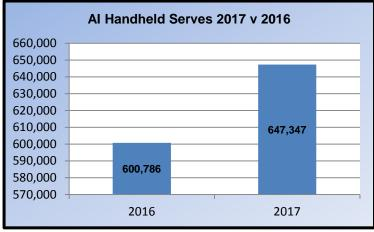
1 Important Dates

- **Audit & Finance Sub-Committee Meeting** Thursday 22nd June 2017 at 10:00, Killeshin Hotel, Portlaoise.
- **↓ ICBF Board Meeting** Thursday 22nd June 2017 at 10:30, Killeshin Hotel, Portlaoise.
- **Sheep Board Meeting** − Thursday 22nd June 2017 at 14:00, Killeshin Hotel, Portlaoise.

2 Database







- ➡ The stats above are compiled with the assistance of DAFM AIM systems.
- ♣ BVD test results continue to be received at ICBF and are being processed accordingly. There have been 1,886,359 results received since January 1st, of which 32,543 have come in the last 7 days. Since the beginning of the voluntary phase in 2012, 11,416,601 results have now been received.
- The chart shows Inseminations recorded on AI Handhelds in 2017 compared with 2016.

3 Herd Plus®

The first
young bulls
of 2017 were
slaughtered
over the last
10 days at
Slaney
Foods



International, Bunclody, Co. Wexford. Click <u>here</u> for more details.

There are currently sixty AI sired heifers on test at the Tully Test Centre. These are the first heifers to ever enter the Tully Gene Ireland Test Centre and they are



from a range of 32 AI sires representing 7 breeds. Click here for more details.







The first calves from the 2016 Gene Ireland beef bulls are currently being born on farms. Here is



one of <u>Kyle Herd Ivan (ZKY)</u> progeny. Click <u>here</u> for further details.

Dairy HerdPlus is a tool that can benefit everyone no matter what your breeding goals are.
Click here for more details.



We currently have a vacancy for an Administration & Accounts Assistant. Click <u>here</u> for more details.



4 G€N€ IR€LAND® Beef

- Sign- ups are continuing for the GI beef programme.
- ♣ 321 herds taking a total of 4550 straws have joined so far.
- ♣ The average order is 14 straws per herd.
- Details on the bulls available can be viewed on the ICBF website.
- To learn more or to order straws please telephone 023-8820452.

| Code | Name of Bull | Breed | Replacement Index | Across Breed Stars | Total Straws Ordered |
|--------|---------------------------|-------|----------------------|--------------------------|----------------------------|
| AU4214 | Johnstown Keith | AU | €174 | 5 | 130 |
| SI4250 | Lis na Ri Gucci | SI | €156 | 5 | 90 |
| SA2366 | Carrentubber Pinocchio | SA | €136 | 5 | 300 |
| SI2367 | Barnattin George 2 | SI | €130 | 5 | 425 |
| AA4089 | Intelagri Matteo ET | AA | €122 | 5 | 165 |
| SH4209 | Stoneyroyd Halcyon | SH | €112 | 5 | 150 |
| | Matrix P | | | | |
| BA2357 | Terelton Isaac | BA | €110 | 5 | 365 |
| CH4090 | Jalabert | CH | €102 | 5 | 385 |
| CH2363 | Dolland Jefferson | CH | €92 | 4 | 140 |
| CH4218 | Woodhead Meldrew | CH | €91 | 4 | 10 |
| LJE | Lislea Hermes | BA | €90 | 4 | 325 |
| PT4215 | Leacan King | PT | €85 | 4 | 25 |
| CH4213 | Blanchefield Lester | CH | €83 | 4 | 20 |
| PT2356 | Macgowan Herd | PT | €82 | 4 | 325 |
| | Juno | | | | |
| CH4216 | Knockmahon Lucky | CH | €76 | 4 | 25 |

♣ Approximate total straws ordered to date for the bulls are detailed above.

5 Milk Recording

| National Milk Recording Statistics - Herds, Cows & EDIY 09/06/17 | | | | | | | | | |
|--|---|---|--------------------|--|--|-------------------|--|--|--|
| Milk Recording Organisation | Total Herds Recorded YTD 09/06/17 | No. EDIY Herds YTD 09/06/17 | % Herds EDIY | Total No. Cows Recorded YTD 09/06/17 | No. EDIY Cows YTD 09/06/17 | % Cows EDIY | | | |
| Munster | 3,815 | 1,248 | 33% | 369,494 | 131,601 | 36% | | | |
| Progressive | 2,224 | 913 | 41% | 242,097 | 100,424 | 41% | | | |
| Tipperary | 107 | 45 | 42% | 10,583 | 4,310 | 41% | | | |
| Total | 6,146 | 2,206 | 36% | 622,174 | 236,335 | 38% | | | |







| Recorded Cows by Milk Recording Organisation - Year on Year Comparison | | | | | | | | | |
|--|---|---|--|--|--|--|--|--|--|
| Milk Recording Organisation | YTD 2016 Cows Recorded 01/01/16 - 09/06/16 | YTD 2017 Cows Recorded 01/01/17 - 09/06/17 | 2017 vs 2016 Year on Year Difference (%) | | | | | | |
| Munster | 335,382 | 369,494 | 10.2% | | | | | | |
| Progressive | 226,683 | 242,097 | 6.8% | | | | | | |
| Tipperary | 10,356 | 10,583 | 2.2% | | | | | | |
| Total | 572,421 | 622,174 | 8.7% | | | | | | |

6 Sheep Ireland

Next Sheep Ireland Board Meeting

♣ This next meeting takes place on Thursday 22nd June. All stakeholders in our Sheep Industry are represented on this Board, so anyone with a suggestion or issue to raise should contact their relevant representative. A full list of Board Representatives can be found here on the Sheep Ireland website.

Ultrasound Scanning (Muscle and BackFat) 2017

Our scanning technicians have had another busy week. We are currently telephoning all flocks to organise suitable times and dates. As with every year, it is our intention to complete ultrasound scanning for breeds in advance of the preparation of Premier sales catalogues. The first Premier sale will take place in mid-July, which means catalogue preparation for this breed will be required in the coming weeks. As of today (9th June) 70 flocks have been visited for scanning, with another 30 flocks organised for the coming week so far.

CPT Update

The first draft of 2017 CPT lambs for slaughter took place on the farm of Andrew Moloney this week. A number of other CPT flocks plan to draft their first lambs in the next week/fortnight. These first lambs have performed exceptionally well and entirely from grass based systems. These lambs being drafted are Ultrasound scanned for Backfat and Muscle in advance of slaughter. Carcase information is also captured on each individual lamb. Flock weaning weights (100 day weights) will be collected across all CPT flocks at the end of this month. All ewes and lambs will be weighed, scored for body condition score, dag score, lameness and signs of mastitis.

Genetic Evaluation Update

♣ We continue to run weekly genetic evaluations. These early genetic evaluations are useful as a guide for breeders, especially to help making decisions on which lambs to slaughter at this early stage of the year, but breeders must remain conscious of the fact that there is still a large volume of commercial and pedigree data yet to be included in genetic evaluation in the coming weeks. This additional data may cause movements in the genetic evaluation for individual lambs.

Sean Coughlan Chief Executive, ICBF & Sheep Ireland, Highfield House, Shinagh, Bandon Co. Cork., Phone: +353 238 820 222, Email info@icbf.com, Registered Office: Irish Cattle Breeding Federation Society Ltd trading as "ICBF", Highfield House, Shinagh, Bandon, Co Cork. Registered Dublin, Ireland. Registration Number 4914R, Industrial and Provident Societies Acts, 1893 to 1978. Web: www.icbf.com. Registered Office: Sheep Database CLG trading as "Sheep Ireland". Highfield House, Shinagh, Bandon, Co Cork. Registered Dublin, Ireland. Registration Number 465004, Companies Acts 1963 to 2006. Web: www.sheep.ie.

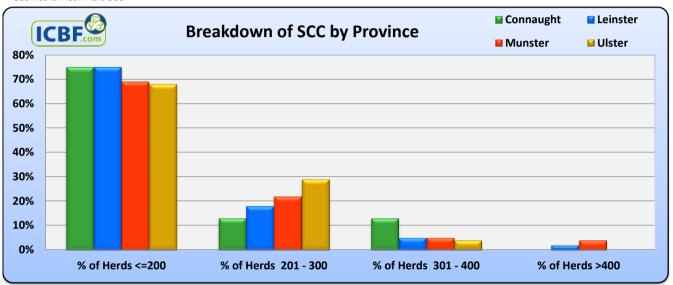


| National Milk Recording Results for the 10 day period, 31-MAY-2017 To 09-JUN-2017 | | | | | | | | | |
|---|-----------------------|----------------------|------------------|--------------------|---------------|----------------------|-------------------|-----------------|--|
| ICBF | No. Herds Recorded | No. Cows Recorded | Avg Herd Size | Avg Milk kg/Cow | Average Fat % | Average Protein % | Average F+P kg | Average SCC* | |
| Connaught | 24 | 1.912 | 80 | 27.4 | 3.66 | 3.33 | 1.91 | 136 | |
| Leinster | 106 | 11,765 | 111 | 26.1 | 3.79 | 3.41 | 1.87 | 135 | |
| Munster | 497 | 48,706 | 98 | 27.0 | 3.81 | 3.42 | 1.95 | 147 | |
| Ulster | 28 | 2,053 | 73 | 28.5 | 3.50 | 3.31 | 1.94 | 134 | |
| National Statistics | 657 | 64,623 | 98 | 26.9 | 3.79 | 3.41 | 1.93 | 144 | |

* Geometric Mean Herd SCC

| SCC Distribution for the 10 day period, 31-MAY-2017 To 09-JUN-2017 | | | | | | | | | | |
|--|-----------------------|----------------------|------------------|---------------------|-------------------------|-------------------------|--------------------|--------------|--|--|
| ICBF.com | No. Herds Recorded | No. Cows Recorded | Avg Herd Size | % of Herds <=200 | % of Herds 201 - 300 | % of Herds 301 - 400 | % of Herds >400 | Average SCC* | | |
| Connaught | 24 | 1,912 | 80 | 75% | 13% | 13% | 0% | 136 | | |
| Leinster | 106 | 11,765 | 111 | 75% | 18% | 5% | 2% | 135 | | |
| Munster | 497 | 48,706 | 98 | 69% | 22% | 5% | 4% | 147 | | |
| Ulster | 28 | 2,053 | 73 | 68% | 29% | 4% | 0% | 134 | | |
| National Statistics | 657 | 64,623 | 98 | 70% | 21% | 5% | 4% | 144 | | |

^{*} Geometric Mean Herd SCC



| % Herd Breakdown for the 10 day period, 31-MAY-2017 To 09-JUN-2017 | | | | | | | | | |
|--|-----------|----------|----------|----------|----------|---------|-----------|-----------|--|
| | No. Herds | No. Cows | Avg Herd | Best 20% | Best 40% | Average | Worst 40% | Worst 20% | |
| ICBF | Recorded | Recorded | Size | SCC | SCC | SCC** | scc | scc | |
| Connaught | 24 | 1,912 | 80 | 79 | 130 | 156 | 170 | 238 | |
| Leinster | 106 | 11,765 | 111 | 90 | 116 | 133 | 155 | 209 | |
| Munster | 497 | 48,706 | 98 | 89 | 128 | 150 | 175 | 234 | |
| Ulster | 28 | 2,053 | 73 | 85 | 112 | 140 | 163 | 231 | |
| National Statistics | 657 | 64,623 | 98 | 89 | 125 | 148 | 171 | 232 | |

^{**} Percentile Herd SCC Rank (Median SCC)

