

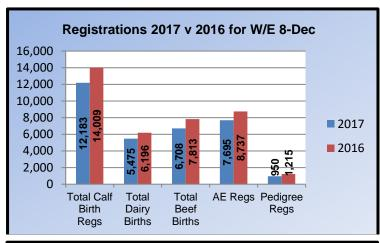


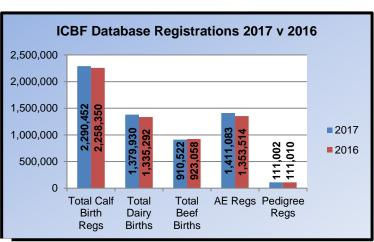
ICBF Weekly Update 8th December 2017

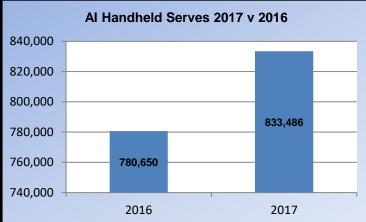
1 Important Dates

- 4 Audit & Finance Meeting Friday 15th December at 9:00am, Killeshin Hotel, Portlaoise.
- **↓ ICBF Board Meeting** Friday 15th December 2017 at 10:30am, Killeshin Hotel, Portlaoise.

2 Database







- The stats above are compiled with the assistance of DAFM AIM systems.
- → BVD test results continue to be received at ICBF and are being processed accordingly. There have been 2,358,807 results received since January 1st, of which 13,767 have come in the last 7 days. Since the beginning of the voluntary phase in 2012, 11,889,037 results have now been received.
- The chart shows Inseminations recorded on AI Handhelds in 2017 compared with 2016.

3 Herd Plus®

Gene Ireland is the name given to the Dairy

breeding programme in Ireland. An effective breeding programme is necessary to ensure an adequate supply of top genetic bulls from a wide range of high EBI sires for farmers to choose from each year. Click here for more details.



Genotyping females can play a significant role for identifying the most profitable heifers to

breed as replacements. Genomics is breeding using DNA to help better predict how well an animal will



perform in the future. Click here for more details.







♣ Breanross Faithful (BFF) was an Angus bull that was born on the 1st July 1990 . He was bred

by Tom
Reynolds,
Mohill, Co.
Leitrim and his
semen was
marketed
by Progressive
Genetics.Code:
BFF. Click
here for further details.



We have just released the stats on the number of views that the

new
'Stockbull
Finder'
service has
received and
they make for
excellent
reading. Click
here for
further details.



4 G€N€ IR€LAND® Beef

- Sign-ups are continuing for the GI Beef Programme.
- ♣ 277 herds taking a total of 4135 straws have joined so far.
- The average order is 15 straws per herd.
- The Simmental bull SI4250 has reached the 500 straw target this week.
- Details on the bulls available can be viewed on the ICBF website.
- To learn more or to order straws please telephone **023 8820452**.

Code	Name of Bull	Breed	Replacement Index	Across Breed Stars	Total Straws Ordered
AU4214	Johnstown Keith	AU	169	5	475
SA2366	Carrentubber Pinocchio	SA	153	5	425
SI4322	Kickhams Handsome	SI	145	5	165
AA4089	Intelagri Matteo ET	AA	109	5	460
SH4209	Stoneyroyd Halcyon Matrix P	SH	104	5	300
CH4218	Woodhead Meldrew	СН	99	5	150
BA2357	Terelton Isaac	BA	99	5	400
PT4215	Leacan King	PT	95	4	130
CH4213	Blanchefield Lester	CH	94	4	80
CH4320	Liseron	CH	86	4	140
LJE	Lislea Hermes	BA	82	4	375
HE4292	Allowdale Rory 594	HE	79	4	110

Approximate total straws ordered to date for the bulls are detailed in graph above.

5 Tully

♣ The Gene Ireland Progeny Test Centre recently slaughtered 52 bulls at Slaney Foods International, Bunclody, Co. Wexford. The progeny were sired by 20 different AI sires across 8 different breeds. It consisted of 52 August and September 2017 born bulls. The average carcass weight for the group was 377 kilos. Click here for more.









6 Milk Recording

National Milk Recording Statistics - Herds, Cows & EDIY 08/12/17									
Milk Recording Organisation	Total Herds Recorded YTD 08/12/17	No. EDIY Herds YTD 08/12/17	% Herds EDIY	Total No. Cows Recorded YTD 08/12/17	No. EDIY Cows YTD 08/12/17	% Cows EDIY			
Munster	3,899	1,288	33%	398,458	143,547	36%			
Progressive	2,370	1,013	43%	277,431	119,739	43%			
Tipperary	113	51	45%	11,852	5,304	45%			
Total	6,382	2,352	37%	687,741	268,590	39%			

Recorded Cows by Milk Recording Organisation - Year on Year Comparison								
Milk Recording Organisation	YTD 2016 Cows Recorded 01/01/16 - 08/12/16	YTD 2017 Cows Recorded 01/01/17 - 08/12/17	2017 vs 2016 Year on Year Difference (%)					
Munster	367,876	398,458	8.3%					
Progressive	259,893	277,431	6.7%					
Tipperary	11,591	11,852	2.3%					
Total	639,360	687,741	7.6%					

7 Sheep Ireland

CPT Ram Update

All breeders have received a letter this week letting them know how their ram performed throughout the CPT. Also as part of our ongoing effort to try and promote the CPT and help the farmers that are involved in the programme, we have developed a cert that breeders can display at shows and sales. This certificate shows that breeders had a stock ram involved in Sheep Ireland's national progeny test programme. Please see example of certificate.



LambPlus Sign-ups 2018

♣ The LambPlus sign-up deadline has passed. The number of breeders that have signed up for the 2018 season looks to be on a par with last year's figures which is encouraging. Final figures are not yet available as we are still processing sign-up forms. A full summary will be included in next week's update.

Lambing Notebooks

We hope to send out Lambing Notebooks to all breeders in the coming days once we have gone through all the sign-up forms. We are aware that some breeds are at the point of lambing and will prioritise these breeds first.

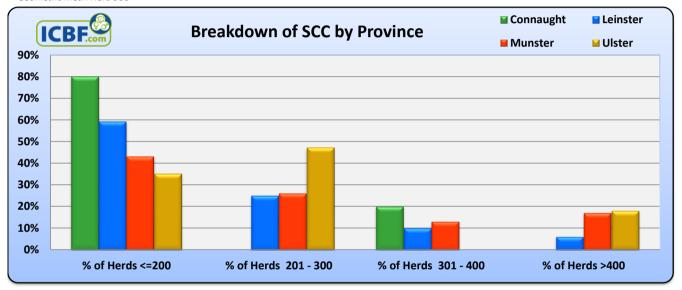


National Milk Recording Results for the 10 day period, 29-NOV-2017 To 08-DEC-2017									
ICBE	No. Herds Recorded	No. Cows Recorded	Avg Herd Size	Avg Milk kg/Cow	Average Fat %	Average Protein %	Average F+P kg	Average SCC*	
Connaught	10	762	76	19.2	4.44	3.62	1.53	168	
Leinster	68	7,158	105	19.5	4.44	3.62	1.57	180	
Munster	223	16,668	75	15.0	4.64	3.73	1.24	225	
Ulster	17	1,109	65	16.1	4.38	3.57	1.25	218	
National Statistics	318	25,697	81	16.1	4.60	3.69	1.32	212	

* Geometric Mean Herd SCC

SCC Distribution for the 10 day period, 29-NOV-2017 To 08-DEC-2017									
ICBE	No. Herds Recorded	No. Cows Recorded	Avg Herd Size	% of Herds <=200	% of Herds 201 - 300	% of Herds 301 - 400	% of Herds >400	Average SCC*	
Connaught	10	762	76	80%	0%	20%	0%	168	
Leinster	68	7,158	105	59%	25%	10%	6%	180	
Munster	223	16,668	75	43%	26%	13%	17%	225	
Ulster	17	1,109	65	35%	47%	0%	18%	218	
National Statistics	318	25,697	81	47%	26%	12%	14%	212	

^{*} Geometric Mean Herd SCC



% Herd Breakdown for the 10 day period, 29-NOV-2017 To 08-DEC-2017									
	No. Herds	No. Cows	Avg Herd	Best 20%	Best 40%	Average	Worst 40%	Worst 20%	
ICBF.com	Recorded	Recorded	Size	scc	scc	SCC**	scc	scc	
Connaught	10	762	76	139	161	177	191	223	
Leinster	68	7,158	105	119	157	191	204	279	
Munster	223	16,668	75	138	187	213	253	366	
Ulster	17	1,109	65	136	227	238	243	280	
National Statistics	318	25,697	81	134	182	208	238	341	

^{**} Percentile Herd SCC Rank (Median SCC)

